UNEP Live

OUR CHANGING ENVIRONMENT: PLACE BY PLACE

UNEP Live Statistics

UNEP Live was launched in January 2014 and as at May 2016 ...

Countries sharing data on UNEP Live

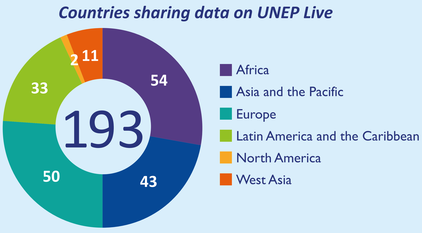

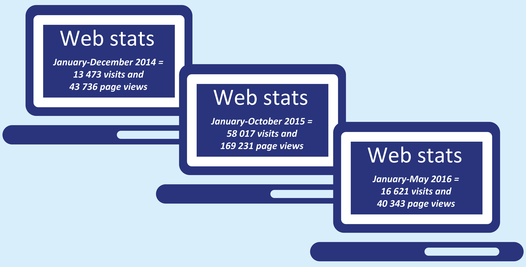

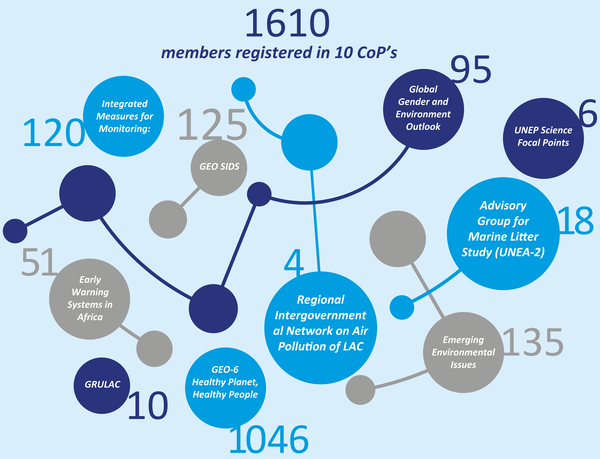

861 *Maps uploaded on UNEP Live*

2 140 *Publications*

10 million *documents a month analyzed for web intelligence*

UNEP Live Functionalities

SDG Synergies

Web Intelligence

Charting Indicators

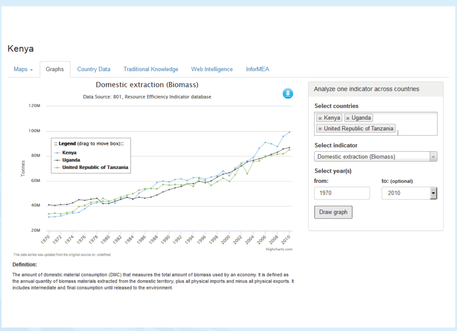

Mapping

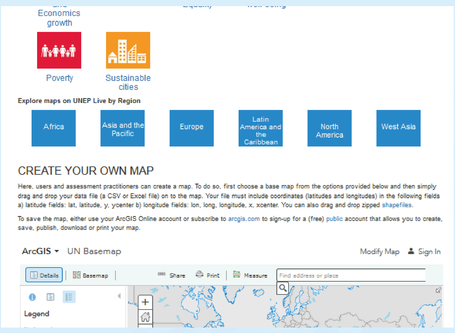

UNEP

www.unep.org/uneplive